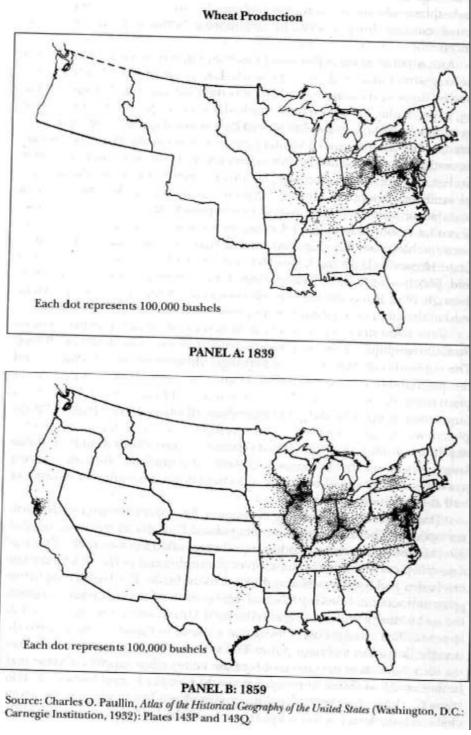
Economics C23-1 Lecture 11 Northern Agriculture Before the Civil War

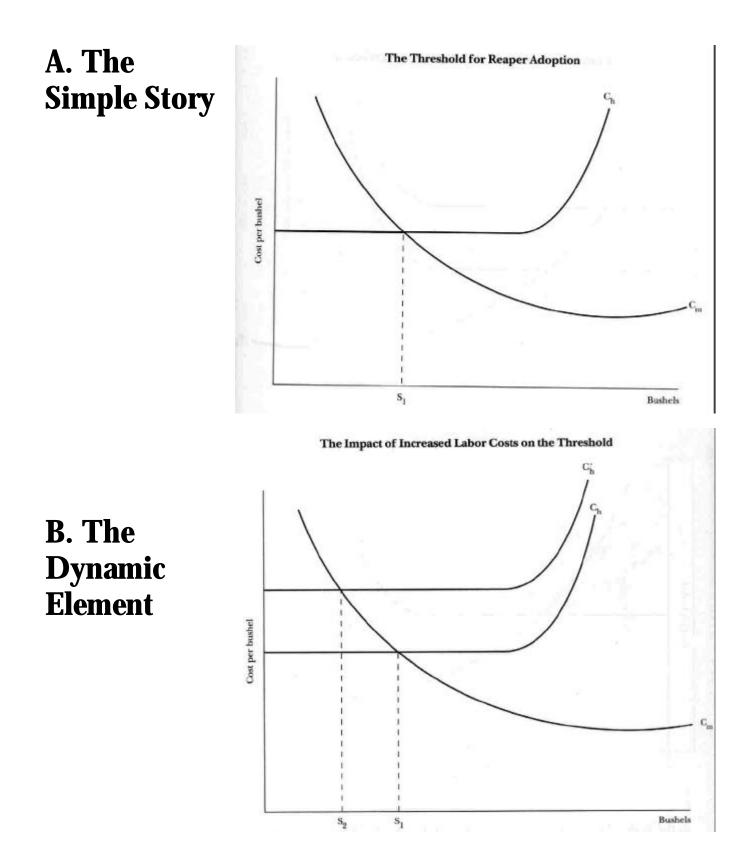
I. "Free land"?

Capital Costs of Tenant and Owner-Occupied Farms by Region and Farm Size in 1860							
	40-Acre Farm		80-Acre Farm		160-Acre Farm		
	Owner- Occupied	Tenant	Owner- Occupied	Tenant	Owner- Occupied	Tenant	
Midwest	1						
Farm value	738	969	1,363	1,460	2,490	2,151	
Implement value	46	38	67	57	96	87	
Livestock value	197	219	285	268	426	335	
Total cost to owner-occupier	981		1,715		3,002		
Total cost to tenant	001	257	1,710	325	5,002	422	
(number)	(494)	(130)	(885)	(232)	(565)	(213)	
Northeast	(/	()	(000)	(===)	(000)	(=10)	
Farm value	1,599	2,967	2,621	2,772	3,966	3,636	
Implement value	65	58	116	80	162	124	
Livestock value	256	256	401	277	615	501	
Total cost to owner-occupier	1,920		3,138		4,743		
Total cost to tenant		314		357		625	
(number)	(85)	(9)	(94)	(23)	(63)	(14)	

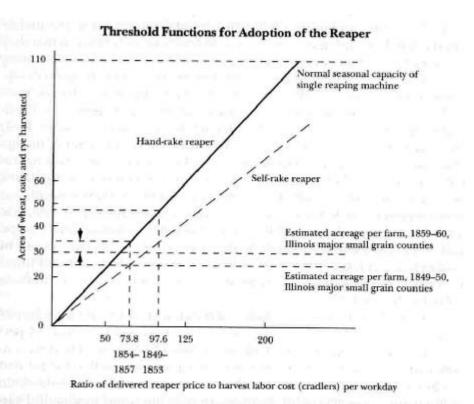
Source: Jeremy Atack and Fred Bateman, To Their Own Soil: Agriculture in the Antebellum North (Ames: Iowa State University Press, 1987): 134, Table 8.2.

II. Changing Technology: The Reaper





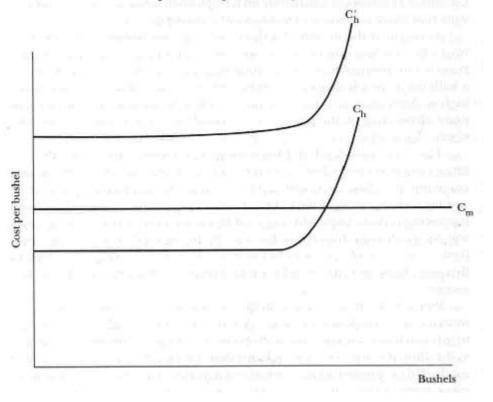
C. The Result: A neat, logical story roughly consistent with the facts



Source: Paul A. David, "The Mechanization of Reaping in the Ante-Bellum Midwest," in The Reinterpretation of American Economic History, ed. Robert W. Fogel and Stanley L. Engerman (New York: Harper & Row, 1971): 223. Originally published in Industrialization in Two Systems: Essays in Honor of Alexander Gershenkron, ed. Henry Rosovsky (New York: Wiley, 1966).

Impact of Cooperative Reaper Use

D. One slightly inconvenient fact and an important lesson



III. Impact on the Northeast of western expansion

IV. Impact on the West of trade

Years	5-Year Average
1816-20	58
1821-25	59
1826-30	75
1831-35	105
1836-40	125
1841-45	111
1846-50	130
1851-55	160
1856-60	162

Western Terms of Trade, 1816-1860

Note: Western "terms of trade" are defined as an index of prices received for western goods divided by an index of prices paid for eastern goods where the average terms of trade between 1824 and 1846.

Source: Thomas S. Berry, Western Prices before 1861: A Study of the Cincinnati Market (Cambridge: Harvard University Press, 1943), copyright © 1943 by the President and Fellows of Harvard College, cited in Douglass North, The Economic Growth of the United States, 1790-1860 (New York: W. W. Norton, 1966): 255.

V. Profitability?

State/Region	Farm Income	Owner- Occupiers	
Illinois	82	165	
Indiana	58	113	
Iowa	60	104	
Kansas	52	120	
Michigan	78	85	
Minnesota	61	94	
Missouri	21	68	
Ohio	99	146	
Wisconsin	73	96	
Midwest	61	113	
Connecticut	68	170	
Maryland	19	88	
New Hampshire	71	113	
New Jersey	100	153	
New York	133	221	
Pennsylvania	76	128	
Vermont	125	177	
Northeast	78	174	
Entire North	67	135	
Source: Jacomy Attack and Fred Ba	toman To Their Own Soil: Amicultur	or in the Antshellum No.	

Source: Jeremy Atack and Fred Bateman, To Their Own Soil: Agriculture in the Antebellum North (Ames: Iowa State University Press, 1987): 243, Table 13.8.